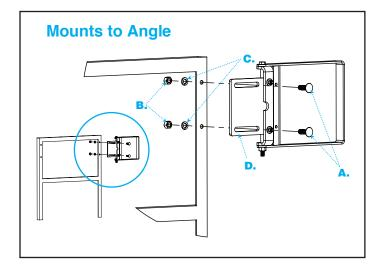
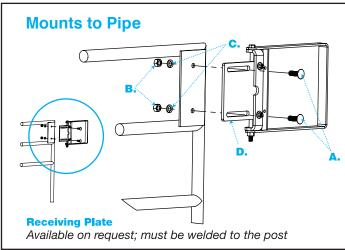
The FabEnCo R Series Self-Closing Safety Gate can be installed on all types of handrails (angle, flatbar, pipe). Choose standard or 90° stop positions.

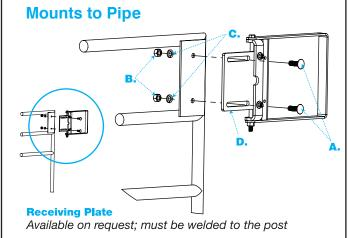


## **Hardware Parts Quantity**

D. Mounting Plate/Assembly Frame...... 1

Suggested Tools: Adjustable Wrench and Socket Set with 1-1/16" and 9/16" Sockets





## **Angle Post Installation**

Step 1: Drill two holes in the angle post to fit preferred bolt position.

**Step 2:** Insert the 5/8" Carriage Bolts (A) through the holes and fasten the gate to the post with the 5/8" Heavy Hex Nuts (B) and 5/8" Lock Washers (C).

## **Pipe Post Installation**

**Step 1:** Weld the Receiving Plate to the pipe post.

Step 2: Insert the 5/8" Carriage Bolts (A) through the holes and fasten the gate to the post with the 5/8" Heavy Hex Nuts (B) and 5/8" Lock Washers (C).

